## **VIRGINIA**

#### CHRONIC HEPATITIS<sup>1</sup>

Male Liver Cancer Incidence Rates per 100,000: 11.1 Female Liver Cancer Incidence Rates per 100,000: 3.6

State Population: 7,841,754

HCV in General Population: 125,468 HCV in Baby Boomer Population: 83,686

HCV in Caucasian: 82,200

HCV in African American: 45,963

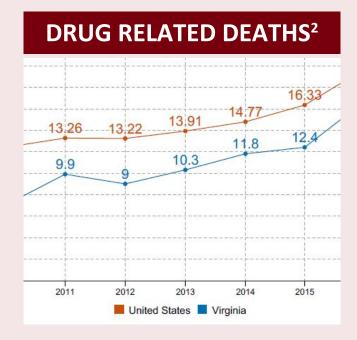
HCV in API: 11,180 HCV in Latino: 7,474

HBV in General Population: 31,367 HBV in African American: 15,322

HBV in API: 44,719 HBV in Latino: 1,724

Adult Hepatitis Prevention Coordinator: Rachel Culp

E-mail: Rachel.culp@vdh.virginia.gov



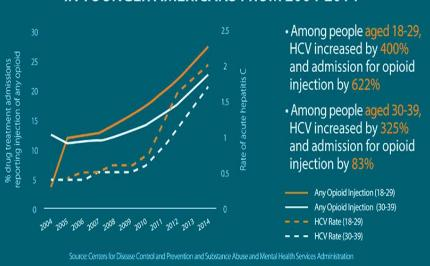
#### STATE OPIOID POLICIES<sup>2</sup>

Opioid Policy Provision	Status
Syringe Exchange Program Legality	Legal
Prescribers required to check a prescription drug monitoring program before prescribing controlled substances	Required
Jurisdictions submitted request for CDC Consultation demonstrating high risk of HCV or HIV outbreak due to drug use	State Completed

### STATE HCV MEDICAID POLICIES<sup>2</sup>

HCV Medicaid Policy Provision	Status
Liver damage restrictions	Fee-For Service (FFS) and Managed Care Organizations (MCOs) do not have liver damage restrictions
Sobriety restrictions	FFS and MCOs require beneficiaries to be evaluated for current substance or alcohol use. Those identified with alcohol or substance use should be referred for treatment. Prior authorization (PA) forms state explicitly that a patient can't be denied treatment for the sole reason of substance use.

# HEPATITIS C AND OPIOID INJECTION ROSE DRAMATICALLY IN YOUNGER AMERICANS FROM 2004-2014



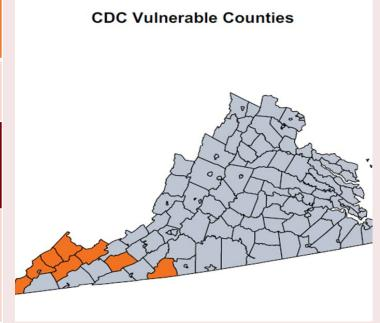
"Hepatitis C is a deadly, common, and often invisible result of America's opioid crisis," said Jonathan Mermin, M.D., M.P.H., director of CDC's National Center for HIV/AIDS, Viral Hepatitis, STD, and TB Prevention. "By testing people who inject drugs for hepatitis C infection, treating those who test positive, and preventing new transmissions, we can mitigate some of the effects of the nation's devastating opioid crisis and save lives."

Treatment and Prevention Services <sup>2</sup>	#
Syringe Exchange Programs	0
Facilities providing substance abuse services	194
Facilities providing some Medication Assisted Treatment (MAT)	96 of which 60 accept Medicaid

Part D Enrollee

Opioids prescribed per capita, in

morphine mg equivalents (MME)



585.05

642.05

HEALTHCARE ACCESS <sup>2</sup>				
Healthcare Access	VA	US		
Percent of People without Health Insurance	10.7	11.7		
Percent Needing but Not Receiving Addiction Treatment	90.91	88.89		
Number of 30 Days Supply of Opioids per	2.14	2.08		