NORTH CAROLINA

CHRONIC HEPATITIS¹

Male Liver Cancer Incidence Rates per 100,000: 10.8 Female Liver Cancer Incidence Rates per 100,000: 3.8

State Population: 9,271,178

HCV in General Population: 148,339 HCV in Baby Boomer Population: 98,941

HCV in Caucasian: 96,805

HCV in African American: 59,426

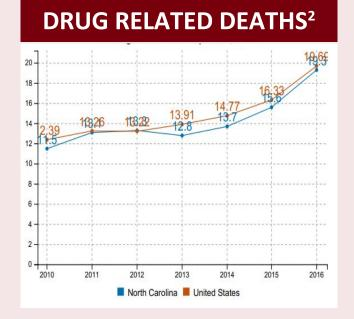
HCV in API: 7,654 HCV in Latino: 9,405

HBV in General Population: 37,084 HBV in African American: 19,810

HBV in API: 30,620 HBV in Latino: 2,171

Adult Hepatitis Prevention Coordinator: Kim Psalits

E-mail: kimberly.psaltis@dhhs.nc.gov



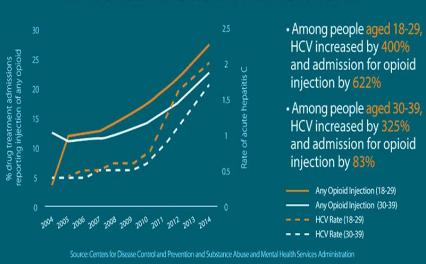
STATE OPIOID POLICIES²

Opioid Policy Provision	Status
Syringe Exchange Program Legality	Legal
Prescribers required to check a prescription drug monitoring program before prescribing controlled substances	Not Required
Jurisdictions submitted request for CDC Consultation demonstrating high risk of HCV or HIV outbreak due to drug use	State Completed

STATE HCV MEDICAID POLICIES²

HCV Medicaid Policy Provision	Status
Liver damage restrictions	North Carolina does not impose any liver damage restrictions.
Sobriety restrictions	Fee-For-Service (FFS) and Primary Care Case Management System (PCCM) require screening and counseling for alcohol and substance use. Patients with a history of substance use in the last year must be enrolled in a treatment program and agree to abstinence during treatment as well as toxicology screening.

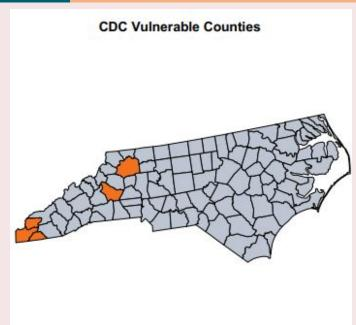
HEPATITIS C AND OPIOID INJECTION ROSE DRAMATICALLY IN YOUNGER AMERICANS FROM 2004-2014



"Hepatitis C is a deadly, common, and often invisible result of America's opioid crisis," said Jonathan Mermin, M.D., M.P.H., director of CDC's National Center for HIV/AIDS, Viral Hepatitis, STD, and TB Prevention. "By testing people who inject drugs for hepatitis C infection, treating those who test positive, and preventing new transmissions, we can mitigate some of the effects of the nation's devastating opioid crisis and save lives."

Treatment and Prevention Services ²	#
Syringe Exchange Programs	16
Facilities providing substance abuse services	430
Facilities providing some Medication Assisted	162 of which 115

Treatment (MAT)



HEALTHCARE ACCESS² NC US **Healthcare Access** 11.7 Percent of People without Health 13.2 Insurance Percent Needing but Not Receiving 88.64 88.89 Addiction Treatment Number of 30 Days Supply of Opioids per 2.61 2.08 Part D Enrollee Opioids prescribed per capita, in 808.05 642.05 morphine mg equivalents (MME)

accept Medicaid