## INDIANA

#### CHRONIC HEPATITIS<sup>1</sup>

Male Liver Cancer Incidence Rates per 100,000: 9.5 Female Liver Cancer Incidence Rates per 100,000: 3.4

State Population: 6,417,398

HCV in General Population: 102,679 HCV in Baby Boomer Population: 68,488

HCV in Caucasian: 96,261

HCV in African American: 17,170

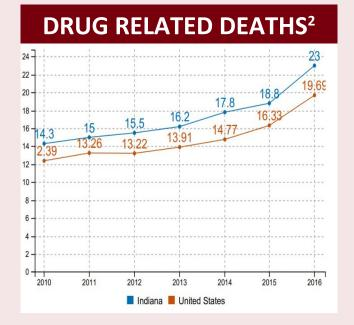
HCV in API: 2,805 HCV in Latino: 4,699

HBV in General Population: 25,669 HBV in African American: 5,723

HBV in API: 11,219 HBV in Latino: 1,085

Adult Hepatitis Prevention Coordinator: Sherika Sides

E-mail: ssides@isdh.in.gov



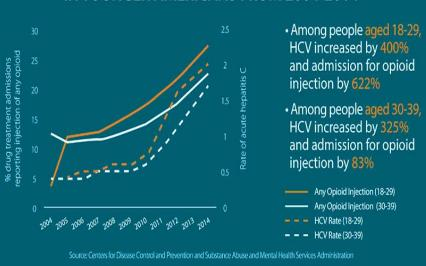
#### STATE OPIOID POLICIES<sup>2</sup>

Opioid Policy Provision	Status
Syringe Exchange Program Legality	Legal
Prescribers required to check a prescription drug monitoring program before prescribing controlled substances	Required
Jurisdictions submitted request for CDC Consultation demonstrating high risk of HCV or HIV outbreak due to drug use	State Completed

#### STATE HCV MEDICAID POLICIES<sup>2</sup>

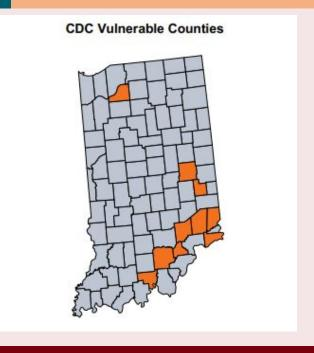
HCV Medicaid Policy Provision	Status
Liver damage restrictions	Fee-For-Service (FFS) and Managed Care Organizations (MCOs) require at least moderate liver damage (F2 or greater).
Sobriety restrictions	FFS and MCOs have no sobriety restrictions.

# HEPATITIS C AND OPIOID INJECTION ROSE DRAMATICALLY IN YOUNGER AMERICANS FROM 2004-2014



"Hepatitis C is a deadly, common, and often invisible result of America's opioid crisis," said Jonathan Mermin, M.D., M.P.H., director of CDC's National Center for HIV/AIDS, Viral Hepatitis, STD, and TB Prevention. "By testing people who inject drugs for hepatitis C infection, treating those who test positive, and preventing new transmissions, we can mitigate some of the effects of the nation's devastating opioid crisis and save lives."

Treatment and Prevention Services <sup>2</sup>	#
Syringe Exchange Programs	7
Facilities providing substance abuse services	271
Facilities providing some Medication Assisted Treatment (MAT)	97 of which 75 accept Medicaid



### HEALTHCARE ACCESS<sup>2</sup>

Healthcare Access	IIN	US
Percent of People without Health Insurance	11.5	11.7
Percent Needing but Not Receiving Addiction Treatment	84.56	88.89
Number of 30 Days Supply of Opioids per Part D Enrollee	2.58	2.08
Opioids prescribed per capita, in morphine mg equivalents (MME)	791.48	642.05